# ALESIS M1 ACTIVE MKII (8N) Service Manual

P/N: 8-31-0105-B

## **ATTENTION!**

THIS DOCUMENT CONTAINS SENSITIVE PROPRIETARY INFORMATION.
ALL RECIPIENTS MUST HAVE A CURRENT NON-DISCLOSURE AGREEMENT ON FILE WITH ALESIS, LLC.

DO NOT MAKE ILLEGAL COPIES OF THIS DOCUMENT

The information in this document contains privileged and confidential information. It is intended only for the use of those authorized by Alesis. If you are not the authorized, intended recipient, you are hereby notified that any review, dissemination, distribution or duplication of this document is strictly prohibited. If you are not authorized, please contact Alesis and destroy all copies of this document. You may contact Alesis at servicemanuals@alesis.com or at support@alesis.com.

Copyright © Alesis, LLC

#### **Preface**

This document is intended to assist the service technician in the operation, maintenance and repair of the Alesis device. Together with the User Reference Manual, this document provides a complete description of the functionality and serviceability of the Device. Any comments or suggestions you may have pertaining to the document are welcome and encouraged.

#### **READ THIS!**

In addition to any purchase price that Alesis may charge as consideration for Alesis selling or otherwise transferring this service manual ("Manual") to you, if you are not a service and repair facility ("Service Center") authorized by Alesis in writing to be an authorized Service Center, Alesis sells or transfers the Manual to you on the following terms and conditions:

Only Service Centers authorized by Alesis in writing are authorized to perform service and repairs covered by an Alesis warranty (if any), and transfer of the Manual to you does not authorize you to be an authorized Service Center. Therefore, if you perform, or if the Manual is used to perform, any service or repairs on any Alesis product or part thereof, any and all warranties of Alesis as to that product and any service contract with Alesis for that product shall be voided and shall no longer apply for such product, even if your services or repairs were done in accordance with the Manual.

All service or repairs done by you or with reference to the Manual shall be solely your responsibility, and Alesis shall have no liability for any such repairs or service work. All such service or repairs are performed at the sole risk of the person performing the service or repairs. You agree that all such work will be performed in a competent, professional and safe manner at all times and to indemnify and fully hold Alesis and its successors and assigns harmless in the event of any failure to so perform.

Your purchase of the Manual shall be for your own ultimate use and shall not be for purposes of resale or other transfer.

As the owner of the copyright to the Manual, Alesis does not give you the right to copy the Manual, and you agree not to copy the Manual without the written authorization of Alesis. Alesis has no obligation to provide to you any correction of, or supplement to, the Manual, or any new or superseding version thereof.

Alesis shall have the right to refuse to sell or otherwise transfer repair parts or materials to you in its sole discretion. You shall not use, sell or otherwise transfer spare or replacement parts supplied by Alesis to you (i) to repair or be used in products manufactured for or by third parties or (ii) to any third parties for any purpose.

You shall not make any warranties or guarantees with respect to the products of Alesis or the use thereof on behalf of Alesis or in your own name.

The foregoing describes the entire understanding related to sale or transfer of the Manual to you, and no other terms shall apply unless in a writing signed by an authorized representative of Alesis.

All Trademarks are property of their respective companies.

#### Warnings

TO REDUCE THE RISK OF ELECTRIC SHOCK OR FIRE, DO NOT EXPOSE THIS PRODUCT TO WATER OR MOISTURE.



The arrowhead symbol on a lightning flash inside a triangle is intended to alert the user to the presence of un-insulated "dangerous voltage" within the enclosed product which may be of sufficient magnitude to constitute a risk of electric shock to persons.



The exclamation point inside a triangle is intended to alert the user to the presence of important operating, maintenance and servicing instructions in the literature which accompanies the product.

REPAIR BY ANY PERSON OR ENTITY OTHER THAN AN AUTHORIZED ALESIS SERVICE CENTER WILL VOID THE ALESIS WARRANTY.

PROVISION OF THIS MANUAL DOES NOT AUTHORIZE THE RECIPIENT TO COMPETE WITH ANY ALESIS DISTRIBUTOR OR AUTHORIZED REPAIR SERVICE CENTER IN THE PROVISION OF REPAIR SERVICES OR TO BE OR MAKE REPAIRS AS AN AUTHORIZED SERVICE CENTER.

ALL REPAIRS DONE BY ANY ENTITY OTHER THAN AN AUTHORIZED ALESIS SERVICE CENTER SHALL BE SOLELY THE RESPONSIBILITY OF THAT ENTITY, AND ALESIS SHALL HAVE NO LIABILITY TO THAT ENTITY OR TO ANY OTHER PARTY FOR ANY REPAIRS BY THAT ENTITY.

### Regarding the Power Supply Fuse



CAUTION: The product under service may employ the use of a replaceable fuse. Danger of fire or electrocution if fuse is incorrectly replaced. Replace with only the same type or equivalent type recommended by the equipment manufacturer.

## Regarding the Internal Battery



CAUTION: The product under service may employ the use of a internal battery. Danger of explosion if battery is incorrectly replaced. Replace only with the same or equivalent type recommended by the manufacturer. Dispose of used batteries according to the manufacturer's instruction.

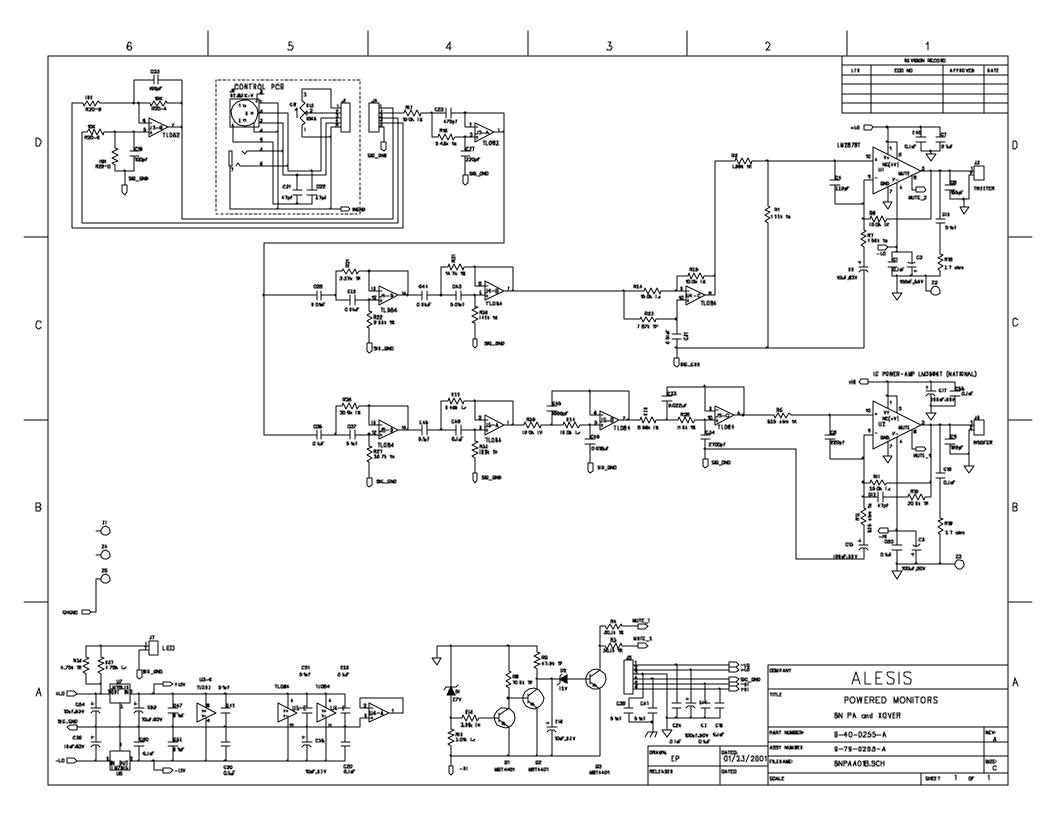
#### Safety Instructions

Carefully read the applicable items of the operating instructions and these safety suggestions before using this product. Use extra care to follow the warnings written on the product itself and in the operating instructions. Keep the operating instructions and safety suggestions for reference in the future.

- 1. <u>Power Source</u>. The product should only be connected to a power supply which is described either in the operating instructions or in markings on the product.
- 2. <u>Power Cord Protection</u>. AC power supply cords should be placed such that no one is likely to step on the cords and such that nothing will be placed on or against them.
- 3. <u>Periods of Non-use</u>. If the product is not used for any significant period of time, the product's AC power supply cord should be unplugged from the AC outlet.
- 4. <u>Foreign Objects and Liquids</u>. Take care not to allow liquids to spill or objects to fall into any openings of the product.
- 5. Water or Moisture. The product should not be used near any water or in moisture.
- 6. <u>Heat</u>. Do not place the product near heat sources such as stoves, heat registers, radiators or other heat producing equipment.
- 7. <u>Ventilation</u>. When installing the product, make sure that the product has adequate ventilation. Improperly ventilating the product may cause overheating, which may damage the product.
- 8. Mounting. The product should only be used with a rack which the manufacturer recommends. The combination of the product and rack should be moved carefully. Quick movements, excessive force or uneven surfaces may overturn the combination which may damage the product and rack combination.
- 9. Cleaning. The product should only be cleaned as the manufacturer recommends.
- 10. <u>Service</u>. The user should only attempt the limited service or upkeep specifically described in the operating instructions for the user. For any other service required, the product should be taken to an authorized service center as described in the operating instructions.
- 11. <u>Damage to the Product</u>. Qualified service personnel should service the unit in certain situations including without limitation when:
  - a. Liquid has spilled or objects have fallen into the product,
  - b. The product is exposed to water or excessive moisture,
  - c. The AC power supply plug or cord is damaged,
  - d. The product shows an inappropriate change in performance or does not operate normally, or
  - e. The enclosure of the product has been damaged.

## ALESIS M1 Active MKII (8N)

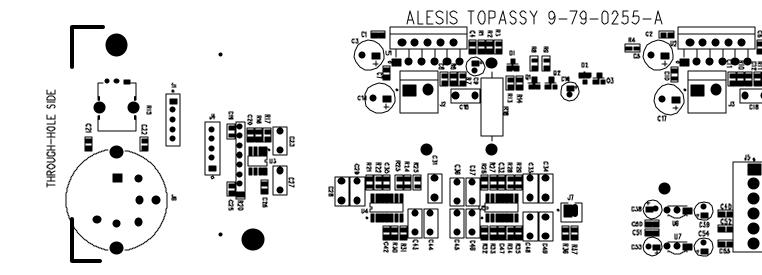
SCHEMATIC AND PCB FILES

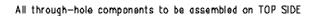






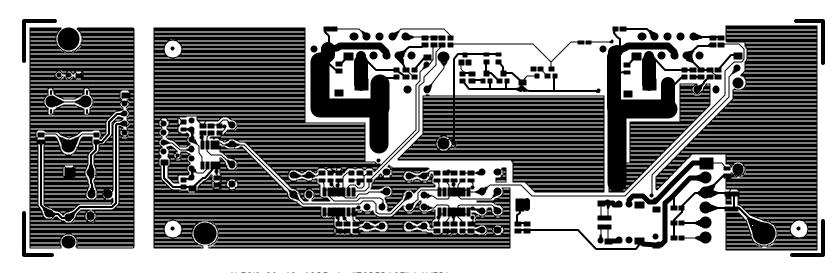
SURFACE MOUNT SIDE









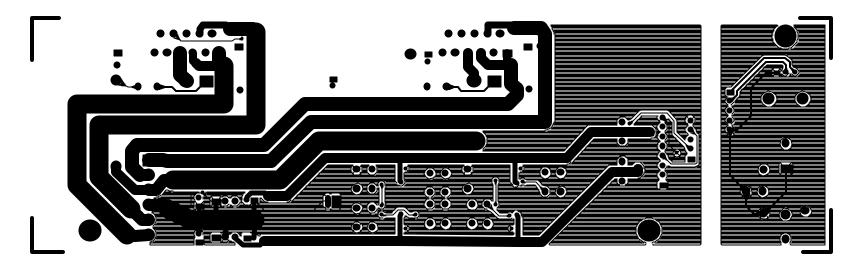


ALESIS 09-40-0255-A "TOPTRACE" LAYER1



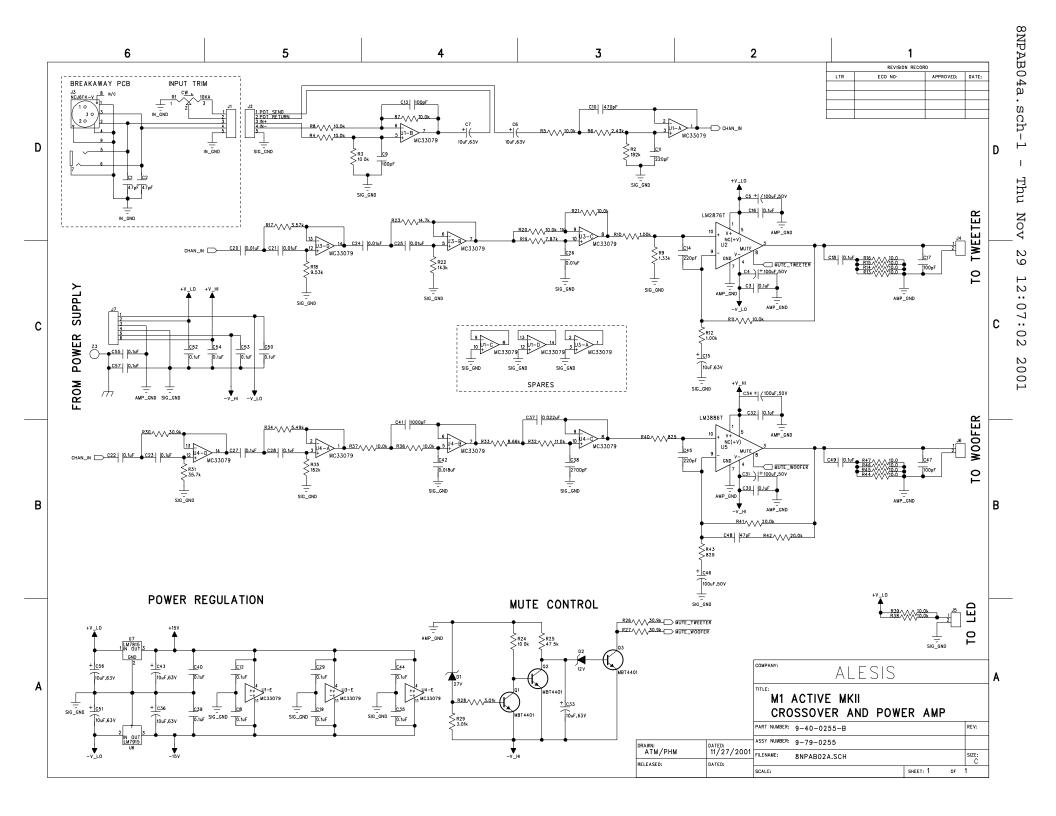




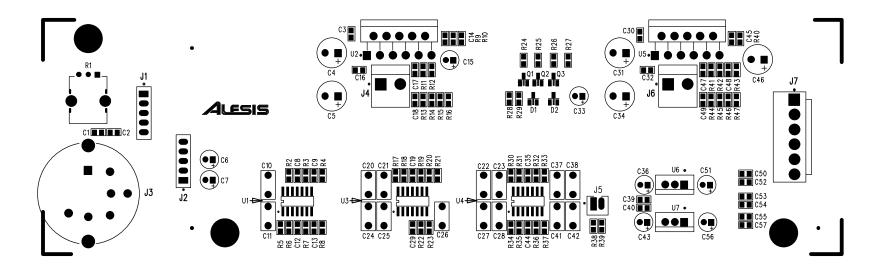


ALESIS 09-40-0255-A "BOTTRACE" LAYER2









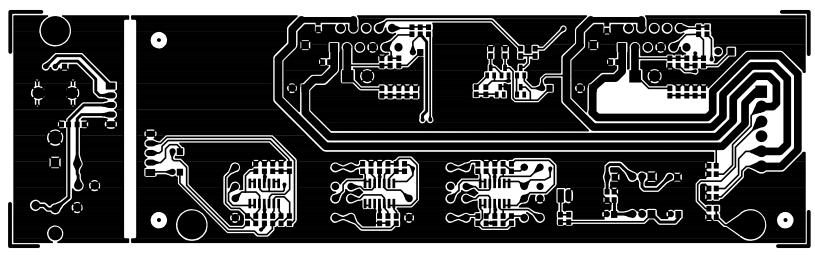










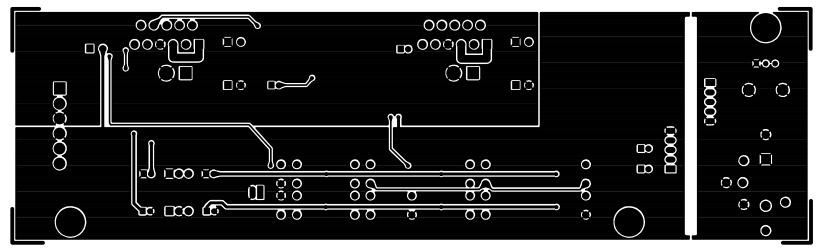


ALESIS 09-40-0255-B "TOPTRACE"



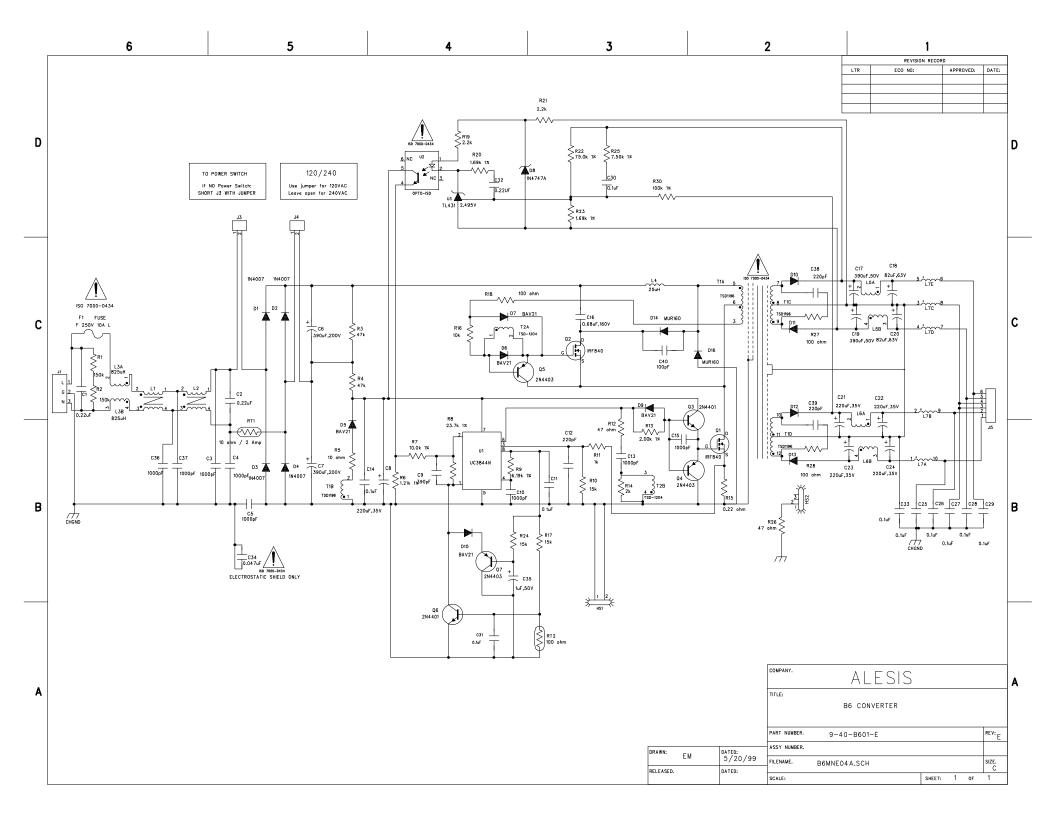






ALESIS 09-40-0255-B "BOTTRACE"

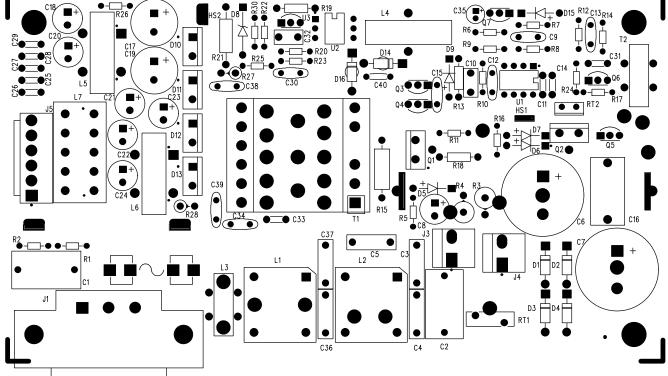








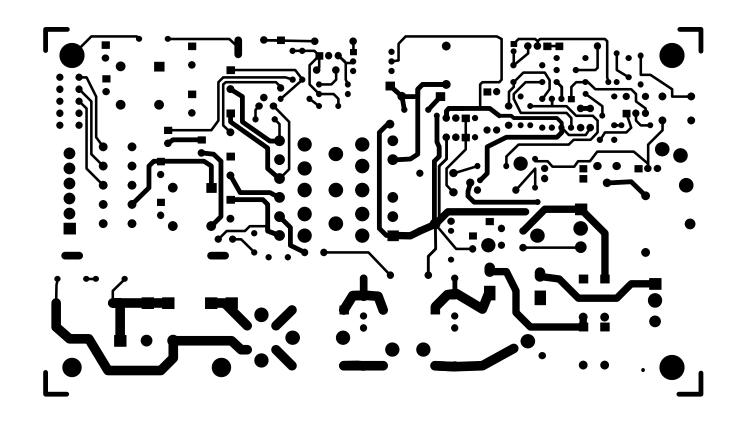




1. Trim component leads on solder side lead length not to exceed 2mm



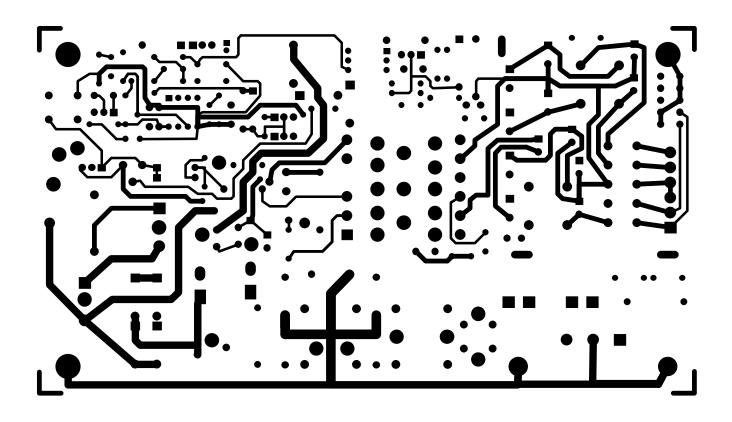
**◆** 



ALESIS 9-40-B601-E "TOPTRACE"

-





ALESIS 9-40-B601-E "BOTTRACE"

-

# ALESIS M1 Active MKII (8N)

## ECN HISTORY

	14, RL 141 15, 86, 87 E	ALE	iG (	<b>5</b> 1	GE N	OTICE		TI BLAND	ZOU1 F
NÚ . f ECN <u>BO3</u> DATE: _2/1		15,06 0 6, M4 1,0 UCT(S): ALI MBLY(S): TO			UILD P	RODUCTS	64		
	'AS C	CHANGE '	T(	) BE	MA	ADE	ØI	S	
FLAGS CHA	NGE ON BOM:		:	FLAGS	S СНА	NGE ON	BOM:		
FROM: OPT.	10 FRN: (NO) VNDR I	FRN: (NO)	:	то: о	PT.20	FRN: (YE	S) VNDR I	FRN: (YI	ES)
For below par 1) 7-51-0000-	rts: A CARD WARRANTY (D REV.A	OMESTIC ONLY)	:						
2) 7-51-1217	SHEET SERVICE-CENT 8.5 x 11"	ER-CONTACTS	:						
3) 7-51-1219	SHEET WELCOME-TO-A	LESIS-FAMILY	:						
	BROCHURE CLOTHING/ STICKER BUMPER ALES		:						
	FOR CHANGENDOR WILL SUPPL	AT THE TOTAL CONTRACTOR OF THE PARTY OF THE	PAF	RTS.					
SPECIA! EFFECTIVE	L INSTRUCTI 0401 WO.	ONS:	N	Numbe	r of p	ages att	ached:		
MATER	IAL DISPOSIT	ΓΙΟΝ: " <b>X</b> '	' all	 l that a	pply.				
		USE AS I				VORK	SCRA	AP	
	ON ORDER	X							
	WIP	X							
	STOCK	Х							
	RETURNS	X							
	ENGINEER:			BOM U UPDA	ATEI	) BY: -	Cani	4101 Cel	
MANF. EN	GINEER: / DIREC	CTOR'S INITS.	1			DER UP NATOR:	DATED:		

# ALESIS M1 Active MKII (8N)

**BOM** 

Part.Number	UM	Description	Quantity	Ref.Designator
		MONITOR ONE ACTIVE SPEAKER SYSTEM PHASE II - UL	1	
		Alesis Consigned Materi	-	
20.00		Vendor Furnished Materi		
		CABLE POWER UL/CSA SJT	2	
7-51-1219-B		SHEET "WELCOME TO ALESIS FAMILY" 5 x 8"	1	
	PR	MONITOR ONE ACTIVE SPEAKER SYSTEM - MK II	1	
10.00	CON	Alesis Consigned Materi		
20.00		Vendor Furnished Materi		
4-74-0021-B	EA	CABLE LOW-FREQ TRANSDUCER	2	
4-74-0022-B	EA	CABLE HIGH-FREQ TRANSDUCER	2	
5-00-0115	EA	SCREW 6 X 1/2" PFB SMA	4	BEZEL TO BAFFLE
		SCREW 6 x 3/4" PPB SMA	14	(6)HIGH FREQ - CABINET (8)LOW FREQ - CABINET
5-00-0815	EA	SCREW #8 x 1 PTB SMA	20	R/P-CABINET
5-04-0056		RING TRIM 8N	2	LOW-FREQ TRANSDUCERS
7-02-0028	EA	TRANSDUCER HIGH-FREQ 1N/8N	2	
7-02-0030	EA	TRANSDUCER LOW-FREQ 6.5" NWCF w/MAGNET 8-HOLE 8N	2	
7-50-0144		STICKER BARCODE S/N 8N	1	
		MANUAL REFERENCE 8N	1	
7-53-0018		STICKER QC W/ MFR DATE (UL APPROVED)		BACK PANEL
		LABEL LOGO 8N		CABINET
		BOX SHIPPING 8N		PACKOUT
		BOX GIFT 8N	1	PACKOUT
7-81-0147	EA	FOAM SET TOP&BOTTOM 1N/8N	1	
		POLYBAG 7" x 9" - 2 MIL	1	LIT
	EA	POLYBAG 12 x 14 x 28 - 2 MIL	2	CABINET
		CABINET LEFT SPEAKER 8N	1	
9-04-0024		CABINET RIGHT SPEAKER 8N	1	
9-34-0033	EA	FOAM SKID PAD EVA 159.5 x 129mm 8M	2	SKID
0.06.0034	E A	ASSY AMP-P/S 8M	2	
<b>9-96-0034</b> 10.00			2	
		Alesis Consigned Materi		
20.00		Vendor Furnished Materi	-	AMD LIFATOINIZ
5-00-0006	EA	SCREW 4-40 x 1/2" PPZ	2	AMP-HEATSINK
5-00-0106	EA	SCREW M3 x 8mm PPZ w/NYLOC PATCH	7	(1)STANDOFF-JACK PCB (4)P/S-SHIELD (2)AMP PCB-R/P
5-00-0311	EA	SCREW M3 x 10mm PPB PLASTITE	3	(2) JACK-R/P (1)STANDOFF-R//P
5-00-1013	EA	SCREW #8 x 1/2" PPB HI-LO W/#8 HEAD	2	ÎEC-R/P
		SCREW #6 x 3/8 PLASTITE	2	R/P - FOOT

5-01-0029	EA	WASHER FLAT #4 ZINC 0.25"OD	2	U1 U2
5-01-0035	EA	WASHER #4 SHOULDER NYLON .140 OD X .116 ID X .090 L	2	U1 U2
5-02-0012	ΕA	NUT KEP M4	9	(6)P/S SHIELD - R/P (3)HEATSINK - R/P
5-02-6328	EA	NUT KEP M3 STEEL/ZINC	1	IEC - P/S
5-03-0002	EA	STANDOFF M3 x 24mm F-F BRASS 8M	1	JACK PCB-REAR PCB
5-04-0007	EA	WASHER #4 SPLITLOCK	2	U1 U2
5-10-0006	EA	TIE WRAP 6" LOCKING WHITE	1	AROUND XLR FOAM
7-13-0021	EΑ	HEATSINK ALUMINUM 45 x 45 x 180mm 8M	1	U1 U2
7-53-0018	EΑ	STICKER QC W/ MFR DATE (UL APPROVED)	1	BOTTOM P/S SHIELD
9-01-0019-C	EΑ	PANEL REAR ALUMINUM 8M - REV C	1	
9-07-0009-A	EΑ	SHIELD POWER SUPPLY 8M - REV A	1	P/S-BACK PANEL
9-15-0173	EΑ	INSULATOR THERMAL PAD .8"x.7"x.006" ADH BACK	2	U1 U2-HEATSINK
9-15-0175-B	EΑ	KNOB VOLUME 8M - REV B	1	VOLUME POT
9-23-0013-C	EΑ	FOOT REAR-PANEL 3D - REV C	2	R/P
9-32-0008	EΑ	O-RING KNOB VOLUME 8M	1	VOLUME KNOB
9-34-0014	EΑ	FOAM STRIP XLR 129 x 25mm 8M	1	XLR
9-34-0016	EΑ	FOAM GASKET POWER CONNECTOR 51 x 35mm 8M	1	IEC
9-34-0024-B	EΑ	FOAM MONOGASKET PORON 238 x 147mm 8M - REV B	1	R/P
9-96-0031	EΑ	ASSY CABLE POWER SWITCH 8M	1	SWT - P/S
9-96-0032	EΑ	ASSY CABLE 6-PIN 132mm 3.96mm-PITCH 8M	1	P/S - AMP
9-96-0036	EA	ASSY LED CABLE W/LED 8M	1	AMP PCB
9-79-B601		ASSY PCB POWER SUPPLY 8M	1	
10.00		Alesis Consigned Materi		
20.00	VF	Vendor Furnished Materi		
0-00-0100	EA	RES 10 OHM 1/8W 5%	1	R5
0-00-0102	EA	RES 1K OHM 1/8W 5%	1	R11
0-00-0103	EA	RES 10K OHM 1/8W 5%	1	R16
0-00-0153	EA	RES 15K OHM 1/8W 5%	3	R10 R17 R24
0-00-0154	EA	RES 150K OHM 1/8W 5%	2	R1-2
0-00-0202	EA	RES 2K OHM 1/8W 5%	1	R14
0-00-0470	EA	RES 47 OHM 1/8W 5%	2	R12 R26
0-01-1002	EA	RES 10.0K OHM 1/8W 1%	1	R7
0-01-1003	EA	RES 100K OHM 1/8 1%	1	R30
0-01-1211	EA	RES 1.21K OHM 1/8W 1%	1	R6
0-01-1691	EA	RES 1.69K OHM 1/8W 1%	2	R20 R23
0-01-2372	EA	RES 23.7K OHM 1/8W 1%	1	R8
0-01-6191	EA	RES 6.19K OHM 1/8W 1%	1	R9
0-01-7501	EA	RES 7.50K OHM 1/8W 1%	1	R25
0-01-7502	EA	RES 75.0K OHM 1/8W 1%	1	R22
0-03-0101	EA	RES 100 OHM 1/4W 5%	1	R18

0-03-0222	EΑ	RES 2.2K OHM 1/4W 5%	2	R13, R19
0-05-0222	EA	RES 2.2K OHM 1/2W 5%	1	R21
0-05-1228	EΑ	RES 0.22 OHM 1W 5%	1	R15
0-22-0100	EΑ	THERMISTOR 10 OHM 2A NTC	1	RT1
0-23-1200	EΑ	THERMISTOR PTC 100 OHM 120øC	1	RT2
0-99-1101	EΑ	RES 100 OHM 1W 5% MO CFR-VM	2	R27 R28
0-99-2473	EΑ	RES 47K OHM 2W 5% MO CFR-VM	2	R3-4
1-02-0102	EΑ	CAP 1000pF CERDISC 10% 100V	2	C13 C15
1-02-0221	EΑ	CAP 220pF CERDISC 10%	3	C12 C38-39
1-02-0391	EΑ	CAP 390pF CERDISC 10% 50V	1	C9
1-02-0473	EΑ	CAP 0.047uF CERDISC Z5U 10% 50V	1	C34
1-02-5101	EΑ	CAP 100pF CERDISC 500V 6.35x6x2mm	1	C40
1-11-0105	EΑ	CAP 1.0uF ELEC 50V 2x5x11mm	1	C35
1-13-2393	EΑ	CAP 390uF ELEC 200V 10x22x30mm	2	C6-7
1-14-0220	EΑ	CAP 0.22uF X2-CAP +/-20% 250VAC 15x18.3x10x16mm	2	C1-2
1-15-0101	EA	CAP 1000pF Y-CAP 250VAC 10x13.5x3.75x8.5mm (PAPER)	5	C3-5 C36-37
1-16-0223	EΑ	CAP 220uF ELEC LOW-ESR 35V 105øC 3.5x8x20mm	5	C8 C21-24
1-16-0393	EΑ	CAP 390uF ELEC LOW-ESR 50V 105øC 5x12.5x25mm	2	C17 C19
1-16-0822	EΑ	CAP 82uF ELEC LOW-ESR 63V 105øC 3.5x8x20mm	2	C18 C20
1-20-0102	EΑ	CAP 1000pF FILM 5% 100V	1	C10
1-20-0224	EΑ	CAP 0.22uF FILM 5% 50V	1	C32
1-20-1684	EΑ	CAP 0.68uF FILM 100V 15x9x18x18mm	1	C16
1-21-0104	EΑ	CAP 0.1uF MONO 20% 50V RADIAL	9	C11 C14 C25-29 C31 C33
1-22-2104	EΑ	CAP 0.1uF CERDISC 10% 100V X7R .2x.1x.15"	1	C30
2-01-4007	EΑ	DIODE POWER 1N4007 1000V 1A	4	D1-4
2-01-6220	EΑ	DIODE POWER ULTRA-FAST MUR860 600V 8A TO-220	4	D10-13
2-02-0600	EΑ	DIODE POWER ULTRAFAST MUR160 600V 1A	2	D14 D16
2-02-4747	EΑ	DIODE ZENER 1N4747A 20V 1W DO-41	1	D8
2-03-4401	EΑ	TRANS NPN GEN-PURPOSE-AMP 2N4401 40V 1A TO-92	2	Q3 Q6
2-03-4403	EA	TRANS PNP 2N4403 40V 600mA TO-92	3	Q4-5 Q7
2-05-0003	EΑ	TRANS POWER FET IRF840 500V 8A TO-220	2	Q1-2
2-10-3844	EA	IC MODULATOR UC3844N	1	U1
2-11-0431	EA	REG ADJ-SHUNT TL431 2.5V-36V 100mA 2% TO-92	1	U3
2-24-8104	EA	IC OPTO-ISOLATOR TCDT1124 6-PIN	1	U2
2-99-0021	EA	DIODE BAV21 SOD-27	5	D5-7 D9 D15
4-09-0010	EΑ	CON PWR IEC 10A 250V PCB-MOUNT W/TOP GND LUG	1	J1
4-15-0600	EA	HEADER SIL 6-PIN 3.96mm MALE EXT-LOCKING	1	J5
4-15-1102	EA	HEADER SIL 2-PIN 0.2" LOCKING	2	J3-4
4-19-0207	EA	CABLE SIL 2-PIN 3.96mm 12.70mm 120V TRANSFORMER	1	J4
5-00-0021	EA	SCREW 4-40 x 3/8" PPZ	6	Q1 Q2 D10-13
5-00-0036	EA	SCREW M3 x 10mm PPZ	1	IEC (RT SIDE)

5-01-0029	EA	WASHER FLAT #4 ZINC 0.25"OD	6	Q1 Q2 D10-13
5-01-0035	EA	WASHER #4 SHOULDER NYLON .140 OD X .116 ID X .090 L	6	Q1 Q2 D10-13
5-02-4402	EA	NUT HEX 4-40	2	Q1 Q2
5-04-0007	EA	WASHER #4 SPLITLOCK	6	Q1 Q2 D10-13
5-05-1001	EA	CLIP FUSE HOLDER 5 x 12mm	2	F1
7-04-0002		FUSE 5A 250V 5x20mm F UL-LISTED	1	
7-07-0023	EA	INSULATOR POLY-PAD 400 TO-220	6	Q1 Q2 D10-13
7-07-0044	IN	INSULATOR TUBING FRS 18AWG x 7/8" STANDARD WALL	1	R28
7-20-0042	EA	INDUCTOR RESONANT 25uH 3A	1	L4
7-20-0043	EA	CHOKE COMMON-MODE 33mH 1A	2	L1-2
7-20-0044	EA	INDUCTOR COMMON-MODE 5-WINDING	1	L7
7-20-0045	EA	INDUCTOR COUPLED 10uH 6A	2	L5-6
7-20-0046	EA	CHOKE COMMON-MODE 825uH 2A	1	L3
7-40-0015	EA	TRANSFORMER ACTIVE-CLAMP 4-TAP FLYBACK	1	T1
7-40-0016	EA	TRANSFORMER 1:1 GATE DRIVE	1	T2
9-03-0020	EA	HEATSINK 66.5x25.0x25.0	1	HS1
9-03-0068	EA	HEATSINK 4 x TO-220 B6 - REV A	1	HS2
9-40-B601-E	EA	PCB POWER SUPPLY 8M - REV E	1	
9-96-1386	EA	ASSY PCB AMP/JACK 8M	1	
10.00	CON	Alesis Consigned Materi		
20.00	VF	Vendor Furnished Materi		
9-79-0195		ASSY PCB JACK 8M	1	
10.00		Alesis Consigned Materi		
20.00	VF	Vendor Furnished Materi		
0-09-0009		POT 10KA SINGLE	1	
1-55-0470	EA	CAP 47pF NPO 0805 50V	2	C26-27
4-05-0023	EA	JACK XLR 3-PIN FEMALE STEREO-COMBO W/LATCH VERT-PCB N	1	J6
9-79-0255		ASSY PCB AMPLIFIER 8N	1	
20.00	VF	Vendor Furnished Materi		
0-09-0009	EA	POT 10KA SINGLE	1	R1
0-16-1001	EA	RES 1.00K OHM 1/10W 1% 0805	2	R10 R12
0-16-1002	EA	RES 10.0K OHM 1/10W 1% 0805	13	R3-5 R7-8 R11 R20-21 R24 R36-39
0-16-1009	EA	RES 10.0 OHM 1/10W 1% 0805	8	R13-16 R44-47
0-16-1102		RES 11.0K OHM 1/10W 1% 0805	1	R32
0-16-1331	EA	RES 1.33K OHM 1/10W 1% 0805	1	R9
	1 — -	RES 143K OHM 1/10W 1% 0805	1	R22
0-16-1433	EA			
0-16-1433 0-16-1472 0-16-1823	EA EA	RES 14.7K OHM 1/10W 1% 0805 RES 182K OHM 1/10W 1% 0805	1 2	R23 R2 R35

0-16-2002	EA	RES 20.0K OHM 1/10W 1% 0805	2	R41-42
0-16-2431	EA	RES 2.43K OHM 1/10W 1% 0805	1	R6
0-16-3011	EA	RES 3.01K OHM 1/10W 1% 0805	2	R28-29
0-16-3092	EA	RES 30.9K OHM 1/10W 1% 0805	3	R26-27 R30
0-16-3571	EΑ	RES 3.57K OHM 1/10W 1% 0805	1	R17
0-16-3572	EΑ	RES 35.7K OHM 1/10W 1% 0805	1	R31
0-16-4752	EΑ	RES 47.5K OHM 1/10W 1% 0805	1	R25
0-16-5491	EA	RES 5.49K OHM 1/10W 1% 0805	1	R34
0-16-7871	EA	RES 7.87K OHM 1/10W 1% 0805	1	R19
0-16-8250	EA	RES 825 OHM 1/10W 1% 0805	2	R40 R43
0-16-8661	EA	RES 8.66K OHM 1/10W 1% 0805	1	R33
0-16-9531	EA	RES 9.53K OHM 1/10W 1% 0805	1	R18
1-11-1003	EA	CAP 100uF ELEC 20% 50V 3.5x8x11.5mm	5	C4-5 C31 C34 C46
1-12-0102	EA	CAP 10UF ELEC 63V 2x5x11mm	8	C6-7 C15 C33 C36 C43 C51 C56
1-20-0102	EA	CAP 1000pF FILM 5% 100V	1	C41
1-20-0103	EA	CAP 0.01uF FILM 5% 100V	5	C20-21 C24-26
1-20-0104	EA	CAP 0.1uF FILM 5% 63V	4	C22-23 C27-28
1-20-0183	EA	CAP 0.018uF FILM 5% 50V	1	C42
1-20-0221	EA	CAP 220pF FILM 10% 50V	1	C11
1-20-0223	EA	CAP 0.022uF FILM 5% 100V	1	C37
1-20-0272	EΑ	CAP 2700pF FILM 5%	1	C38
1-20-0471	EΑ	CAP 470pF FILM 5% 50V	1	C10
1-55-0221	EΑ	CAP 220pF NPO 0805 5% 100V	2	C14 C45
1-55-0470	EA	CAP 47pF NPO 0805 50V	3	C1-2 C48
1-56-0101	EA	CAP 100pF NPO 0805 5% 50V	4	C9 C13 C17 C47
				C3 C8 C12 C16 C18-19 C29-30 C32 C35 C39-40 C44 C49-50
1-56-0104	EΑ	CAP 0.1uF X7R 0805 10% 50V	20	C52-55 C57
2-11-7815	EA	REG VOLTAGE LM7815 +15V TO-220	1	U7
2-11-7915	EA	REG VOLTAGE LM7915 -15V TO-220	1	U6
2-21-2876	EA	IC LM2876 POWER-AMP 40W 11-PIN TO-220	1	U2
2-21-3886	EA	IC LM3886 POWER-AMP W/MUTE 68W 11-PIN TO-220	1	U5
2-51-4401	EA	TRANS NPN 2N4401 40V 1A SOT-23	3	Q1-3
2-52-5242	EA	DIODE ZENER MMBZ5242B 12V SOT-23	1	D2
2-52-5254	EA	DIODE ZENER MMBZ5254B 27V SOT-23	1	D1
2-71-3079	EA	IC MC33079 QUAD-OP-AMP SOP-14	3	U1 U3-4
4-05-0017	EA	JACK XLR-1/4" 3-PIN FEMALE VERT PCB-MNT	1	J3
4-15-0005	EA	HEADER SIL 5-PIN 0.1"	2	J1-2
4-15-0600	EA	HEADER SIL 6-PIN 3.96mm MALE EXT-LOCKING	1	J7
4-15-1002	EA	HEADER SIL 2-PIN 2mm SHRD	1	J5
4-15-1102	EA	HEADER SIL 2-PIN 0.2" LOCKING	2	J4 J6
9-40-0255-B	EA	PCB AMPLIFIER POWERED 8N - REV B	1	